LogGOPSim – Simulating Large-Scale Applications in the LogGOPS Model

Torsten Hoefler, Timo Schneider, Andrew Lumsdaine

Presented at the Workshop on Large-Scale System and Application Performance (LSAP'10) on June 21st 2010

LLINOIS

AT URBANA-CHAMPAIGN

Motivation – Why Simulation?

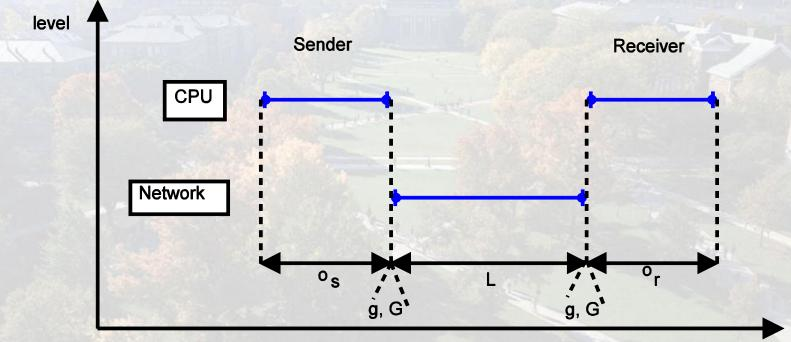
- Analytic methods can quickly become too complex and infeasible
- White-box analysis of application performance (count events, trace backwards)
- Understand complex phenomena in parallel programs (e.g., chained collectives)
- Save on expensive experiments or predict future systems (e.g., Blue Waters)



UNIVERSITY OF ILLINOIS AT URBANA-CHAMPAIGN

Why LogP, LogGP, LogGPS?

The LogGPS model is well established



"S" introduces eager/rendezvous protocols



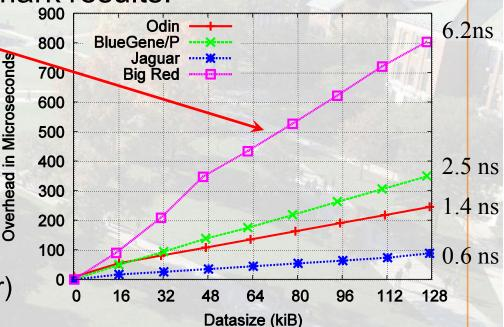
UNIVERSITY OF ILLINOIS AT URBANA-CHAMPAIGN

And now LogGOPS?

- CPU overhead "o" is constant in the LogGPS model (independent of message size)
- Netgauge "loggp" benchmark results:

Overhead = o+s*O

- O = time per byte!
- Systems:
 - Odin @ IU (InfiniBand)
 - Big Red @ IU (Myrinet)
 - BlueGene/P @ ANL
 - Jaguar @ ORNL (Sea Star)



 \mathbf{O}



UNIVERSITY OF ILLINOIS AT URBANA-CHAMPAIGN

How to model message passing?

- Must support MPI but should be independent
- Used Global Operation Assembly Language rank 0 {
 - 11: calc 100 cpu 0
 - 12: send 10b to 1 tag 0 cpu 0 nic 0
 - 13: recv 10b from 1 tag 0 cpu 0 nic 0 12 requires 11
- Can easily be generated manually, by scripts, or from any MPI trace
- Is compiled into an efficient binary format for simulation



UNIVERSITY OF ILLINOIS AT URBANA-CHAMPAIGN

Design for Speed and Scalability

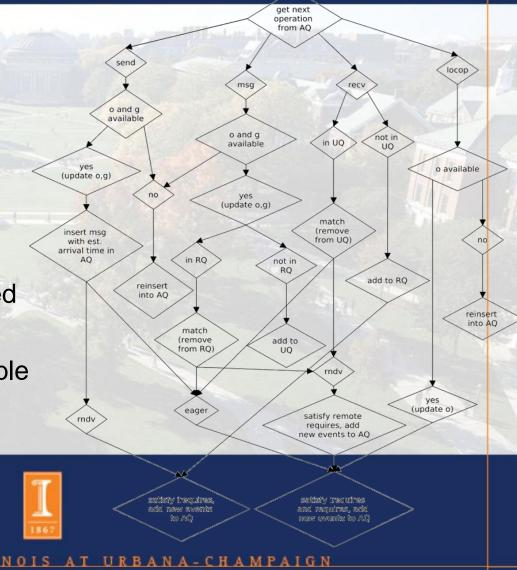
- Support MPI message semantics
 - Matching: source, tag + any_source, any_tag
 - Nonblocking send/recv (keyword irequires)
- Simulate eager/rendezvous protocols
 - eager: recv depends on send only
 - rndvz: send depends on recv and vice versa
- Semantics require two queues per process:
 - Unexpected queue (UQ): received eager msgs
 - Receive queue (RQ): posted receives
- Each proc has virtual time for o and g
 - Supports multiple CPUs and multiple NICs per process



UNIVERSITY OF ILLINOIS AT URBANA-CHAMPAIGN

Simulator Core Control Flow

- Single queue design
 - Fast priority queue
- 1. Find executable ops
 - send, recv, msg, or loclop
- 2. Insert with current time
- 3. Fetch (globally) next op
 - check if it can be executed
 - match send/recv
 - re-insert if o, g not available
- 4. Lather, rinse, repeat



illinois.edu

OF

Limitations and Assumptions

- LogGOPSim ignores congestion
 - assumed full bisection bandwidth by definition
 - High effective bisection topologies (e.g., Fat Tree, Clos, Kautz) are accurately simulated
 - Often have >70% effective bisection bandwidth
 - Congestion simulation is implemented
 - comes at the cost of speed
- Messages are delayed until o, g are available at receiver (this is undefined in LogGPS)
- I/O is not considered



UNIVERSITY OF ILLINOIS AT URBANA-CHAMPAIGN

Verification – Linear Scatter

$T_{scat} = 2o + L + \max\{(P-2)o + (P-1)sO\}, (P-2)g + (P-1)sG\}$

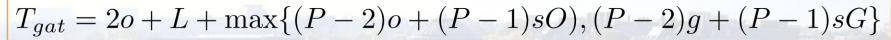
Rank 7		and the set of the set		and the second second			
Denke							
Rank 6	A SHARE SHARE	2 1 1 1 1 1 1 1 1 1 1 1 1 1 1 1 1 1 1 1	No.		111111	<u> </u>	1 1 1 1 5 5 7 6
						1111	
Rank 5							
			in the second	and the second	$\dot{\gamma}$ $\dot{\gamma}$ $\dot{\gamma}$		
Rank 4	Carlo Carlo		and the second se				
				1111			
Rank 3			ллл	+ + + + + + + + + + + + + + + + + + + +			
Denk 2			1111	1111			
Rank 2		A A A A					
Rank 1							
	1111				STIT.		
			- : : : :				
Rank 0							


LogGOPS makes verification simple



UNIVERSITY OF ILLINOIS AT URBANA-CHAMPAIGN

Verification - Gather







UNIVERSITY OF ILLINOIS AT URBANA-CHAMPAIGN

Verification – Binomial Tree

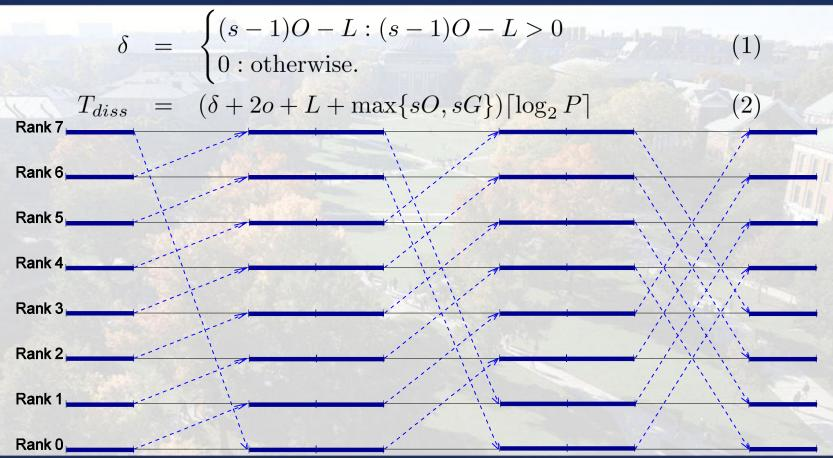
 $T_{bino} = (2o + L + \max\{sO, sG\}) \lceil \log_2 P \rceil$

Rank 7			
Rank 6	and the second	1	
Rank 5	and the second	11	
Rank 4			
Rank 3			
Rank 2			
Rank 1			
Rank 0		1	



UNIVERSITY OF ILLINOIS AT URBANA-CHAMPAIGN

Verification - Dissemination

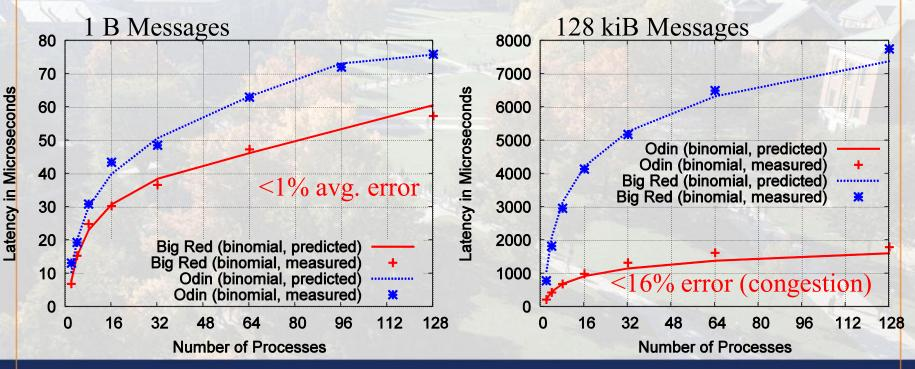




UNIVERSITY OF ILLINOIS AT URBANA-CHAMPAIGN

Experimental Evaluation

- Odin: L=5.3 μs , o=2.3 μs , g=2 μs , G=2.5ns, O=1ns
- Big Red: L=2.9 μs , o=2.4 μs , g=1.7 μs , G=5ns, O=2ns

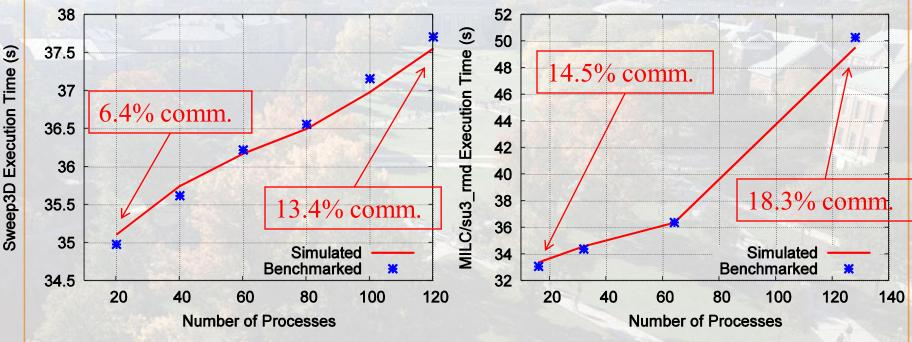




UNIVERSITY OF ILLINOIS AT URBANA-CHAMPAIGN

Application Simulation Accuracy

Sweep3D and MILC weak scaling on Odin



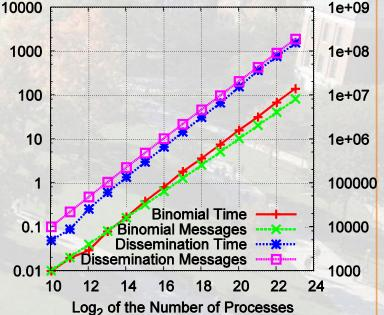
<2% average error



UNIVERSITY OF ILLINOIS AT URBANA-CHAMPAIGN

Simulation Speed

- Tested on 1.15 GHz Opteron (slow!)
 - 1024 8 million processes
 - Binomial (p msgs)
 - Dissemination ($P \log(P) \operatorname{msgs}$) 1000
- > 1 million events per second
- Simulation Time (s Can demo it on my laptop later ©



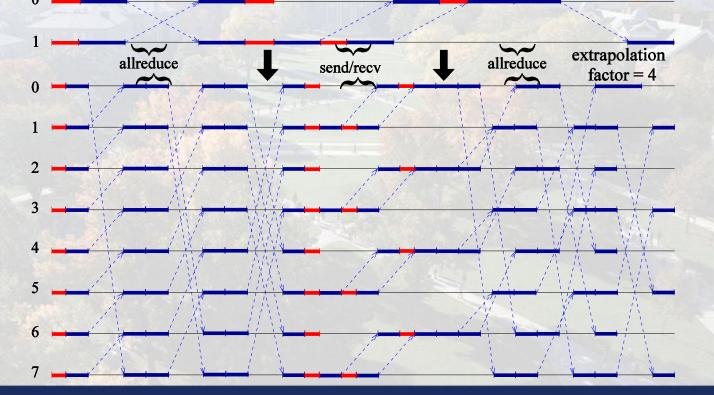
Number of Messages



URBANA-CHAMPAIGN

Application Trace Extrapolation

Supports simple extrapolation scheme:



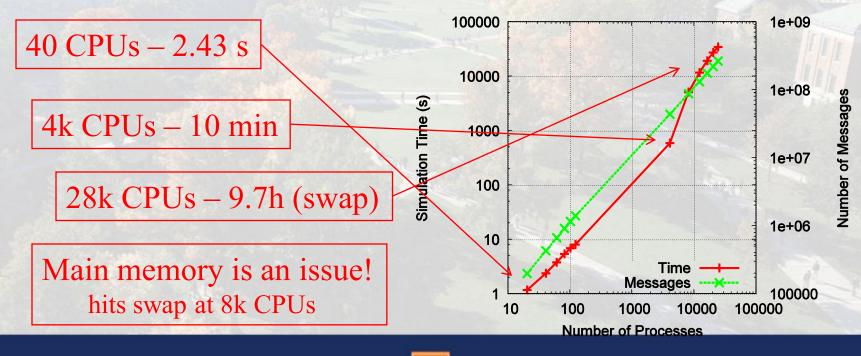


UNIVERSITY OF ILLINOIS AT URBANA-CHAMPAIGN

Application Simulation Performance

37.7 s Sweep3D extrapolated from 40-28k CPUs

 – 0.4 Mio msgs → 313 Mio msgs





UNIVERSITY OF ILLINOIS AT URBANA-CHAMPAIGN

Some More Use-Cases

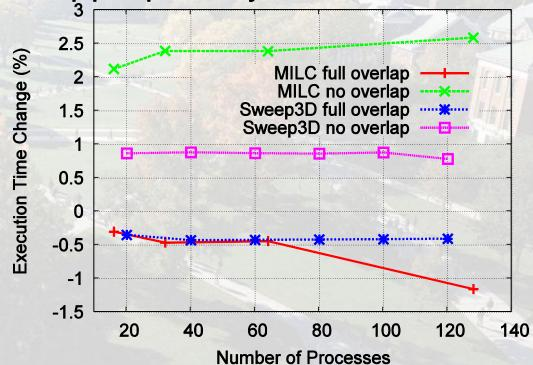
- 1. Estimating an application's potential for overlapping communication/computation
- 2. Estimating the effect of a faster/slower network on application performance
- 3. Demonstrating the effects of pipelining in current benchmarks for collectives
- 4. Estimating the effect of Operating System Noise at very large scale



UNIVERSITY OF ILLINOIS AT URBANA-CHAMPAIGN

Application Overlap Potential

- Choose overhead appropriately:
 - full overlap:
 - 0=0
 - O=0
 - no overlap:
 - o=g
 - O=G



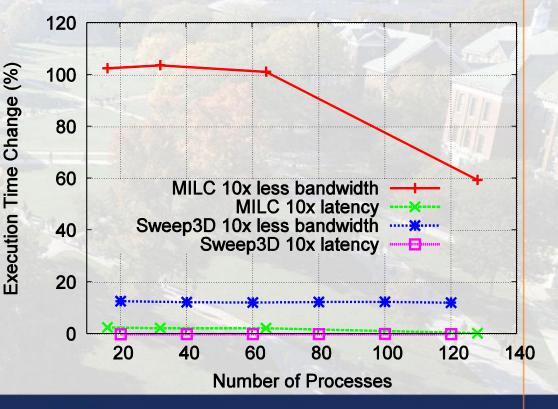


UNIVERSITY OF ILLINOIS AT URBANA-CHAMPAIGN

Influence of Network Parameters

Adjust L (latency) and G (bandwidth)

Both are much more sensitive to bandwidth than to latency!





UNIVERSITY OF ILLINOIS AT URBANA-CHAMPAIGN

Explaining Benchmark Problems

 Collective operations are often benchmarked in loops:

start= time();

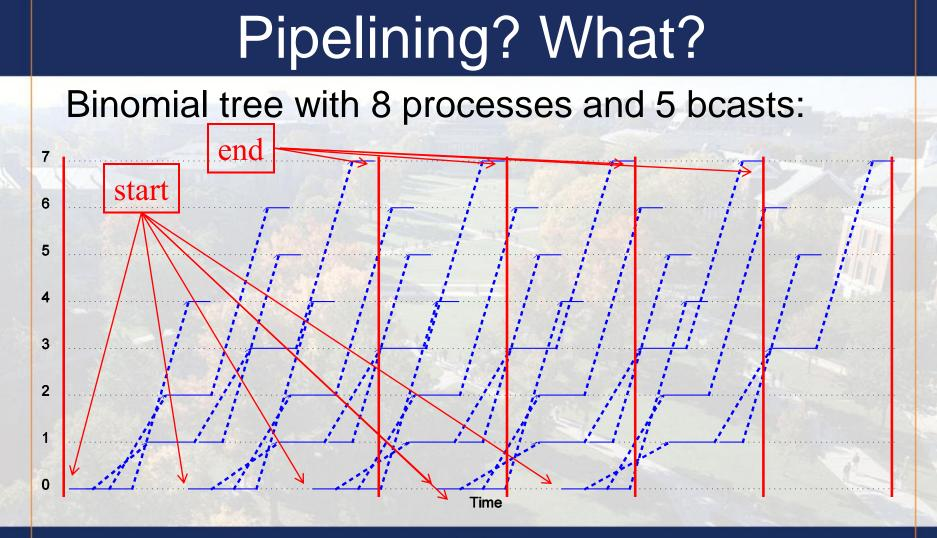
for(int i=0; i<samples; ++i) MPI_Bcast(...);
end=time();</pre>

return (end-start)/samples

 This leads to pipelining and thus wrong benchmark results!



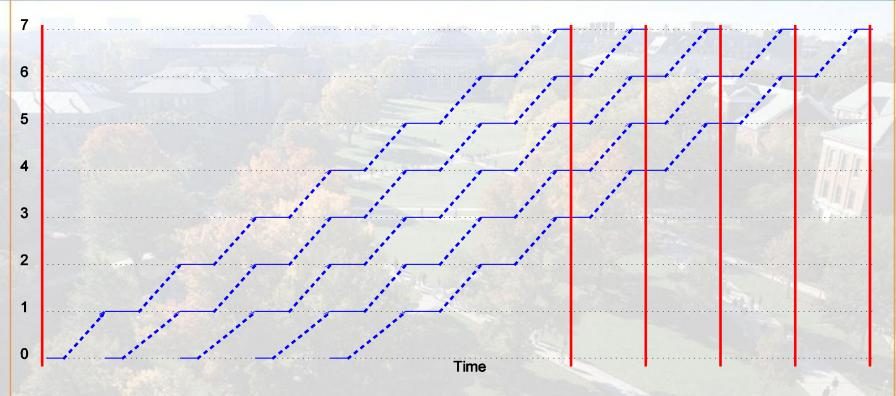
UNIVERSITY OF ILLINOIS AT URBANA-CHAMPAIGN





UNIVERSITY OF ILLINOIS AT URBANA-CHAMPAIGN

Linear broadcast algorithm!



This bcast must be really fast, our benchmark says so!



UNIVERSITY OF ILLINOIS AT URBANA-CHAMPAIGN

Root-rotation! The solution!

• Do the following (e.g., IMB)

```
start= time();
for(int i=0; i<samples; ++i)
   MPI_Bcast(...,root= i % np, ...);
end=time();
return (end-start)/samples
```

• Let's simulate ...



UNIVERSITY OF ILLINOIS AT URBANA-CHAMPAIGN

D'oh!

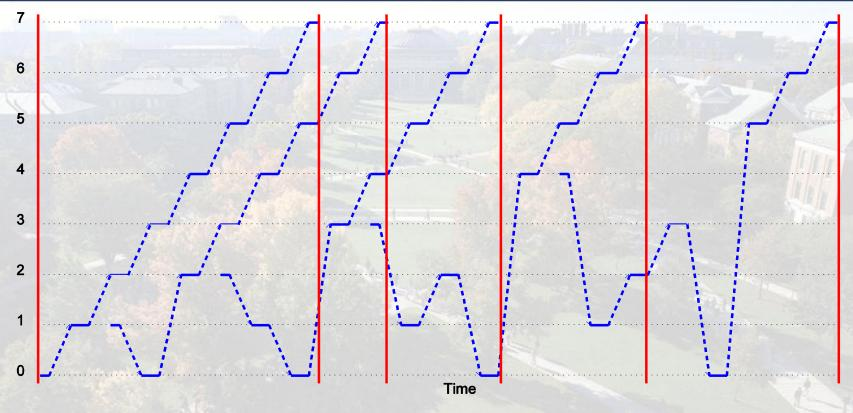


But the linear bcast will work for sure!



UNIVERSITY OF ILLINOIS AT URBANA-CHAMPAIGN

Well ... not so much.



But how bad is it really? Simulation can show it!



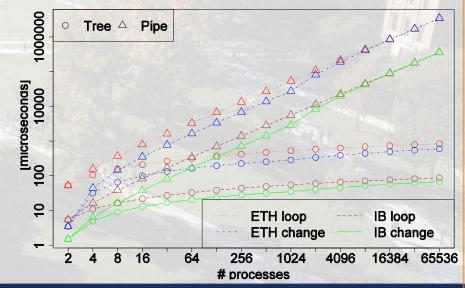
UNIVERSITY OF ILLINOIS AT URBANA-CHAMPAIGN

Absolute Pipelining Error

- Error grows with the number of processes!
- Details in:

Hoefler et al.: "LogGP in Theory and Practice"

In: Journal of Simulation Modelling Practice and Theory (SIMPAT). Vol 17, Nr. 9

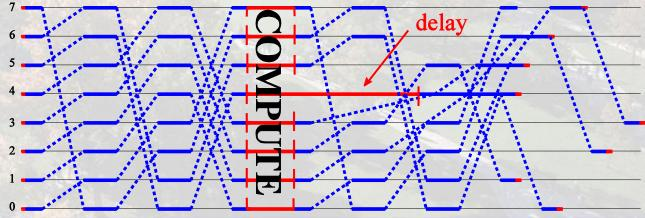




UNIVERSITY OF ILLINOIS AT URBANA-CHAMPAIGN

Assessing the Influence of OS Noise

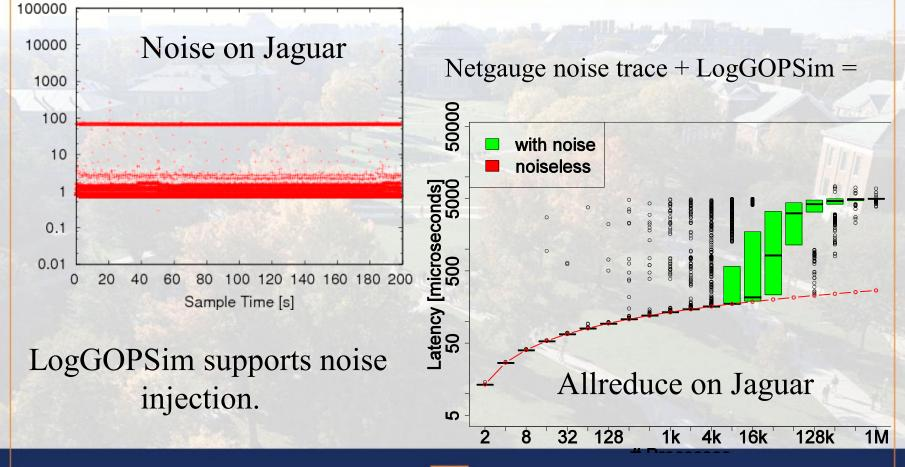
- OS Noise or Jitter is "the influence of the OS on large parallel applications"
- The noise-bottleneck limits scaling
- Consequences are non-trivial:





UNIVERSITY OF ILLINOIS AT URBANA-CHAMPAIGN

Influence on Collectives



Detour [us]

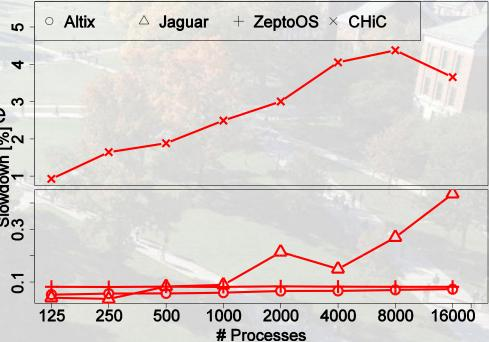


UNIVERSITY OF ILLINOIS AT URBANA-CHAMPAIGN

OS Noise and full Applications

- AMG2006 slowed down by >4% on 8k CPUs
- Details in:

Hoefler et al. "Characterizing the Influence of System Noise" to Large-Scale Applications by Simulation" Accepted at IEEE/ACM Supercomputing (SC10). Best Paper finalist.





UNIVERSITY OF ILLINOIS AT URBANA-CHAMPAIGN

Summary and Outlook

- LogGOPSim is a fast and scalable message passing simulator
 - supports MPI semantics but is not limited
- Simulates single collectives up to 16 Mio and application kernels up to 32k processes
 - >1 Mio events/sec
- We showed different interesting use-cases
- Future work:
 - Experience with congestion models
 - Parallelization (?)



UNIVERSITY OF ILLINOIS AT URBANA-CHAMPAIGN

Thanks and try it!!!

- LogGOPSim (the simulation framework) <u>http://www.unixer.de/LogGOPSim</u>
- Netgauge (measure LogGP parameters + OS Noise) <u>http://www.unixer.de/Netgauge</u>

Questions?





UNIVERSITY OF ILLINOIS AT URBANA-CHAMPAIGN